AGENDA DAYTON CITY COUNCIL WORK SESSION

DATE: TUESDAY, FEBRUARY 21, 2023

TIME: 6:30 PM

PLACE: DAYTON CITY HALL ANNEX – 408 FERRY STREET, DAYTON, OREGON

VIRTUAL: ZOOM MEETING – ORS 192.670/HB 2560

You may join the Council Meeting online via Zoom Meeting at: https://us06web.zoom.us/j/82380634885 or you can call in and listen via Zoom: 1 346 248-7799 or 1 720 707-2699

Dayton – Rich in History . . . Envisioning Our Future

<u>ITEM</u> <u>DESCRIPTION</u> <u>PAGE #</u>

- A. CALL TO ORDER & PLEDGE OF ALLEGIANCE
- B. ROLL CALL
- C. WORK SESSION Strategic Goals Review and Update 01-65
- D. ADJOURN

Posted: February 17, 2023

By: Melissa York, City Recorder

NEXT MEETING DATES

City Council Regular Session Meeting, Monday, March 06, 2023 City Council Regular Session Meeting, Monday, April 03, 2023

Virtually via Zoom and in Person; City Hall Annex, 408 Ferry Street, Dayton, Oregon



To: Honorable Mayor and City Councilors

From: Rochelle Roaden, City Manager

Issue: FY22-23 Strategic Goals Review/Update

Date: February 21, 2023

Background

I have included an update to each of our Priority 1 objectives for the current Fiscal Year. Below that, I have provided a few adjustments and discussion points for some of our other objectives. Adjustments and discussion points are in red.

I would like to also mention a few other projects not included in the strategic goals that staff has completed in FY22-23.

- Park Improvement Project List Creation and Survey (per Council Request)
- 6th Street Overlay
- Water Management Conservation Plan Update (required by the State every 10 years)

PRIORITY 1's to accomplish in FY22-23

Goal A: Develop and maintain resilient infrastructure to support operations and meet growth.

- Complete Sidewalk Improvements on Ferry Street 9th to Flower Lane.
 - Status: Substantially complete. Total Completion Date May 2023
- Develop five-year plan consisting of finance strategy, design, and construction for the building of new City Hall and Library in 3-5 years.
 - Status: Applying for Congressional Direct Spending (CDS) funding for this project.
 If received, design will commence.
- Evaluate funding models for establishing Pavement Management Program.
 - Status: Research Phase
- Design and permitting on utility bridge with infrastructure upgrades.
 - Status: Complete. As of February 16, 2023, we are in the final stages of last two permit 30-day comment periods required by state agencies – environmental determination (DEQ) and archeological permit (SHPO).
- Complete Sewer Rate Study
 - Status: Completed. Tim Tice, OAWU, will be presenting the sewer rate study to the Council at the March 6th Regular Session Meeting.

Goal B: Create a livable community that is aesthetically pleasing, affordable, inviting, and with a vibrant and diverse economy.

- Develop Request for Proposals (RFP) for Dayton Village property as affordable housing.
 - Status: Research and development stage. Scheduled to complete before June of 2023.
- Add Staff to Support Economic Development (1.0 FTE)
 - o Status: Completed. Tourism/Economic Development Director hired.
- Explore Special Event Permit for Private Property
 - o Status: Research Phase. Council will review at April 17th Work Session.
- Establish a 50/50 Sidewalk Program for Dayton Residents
 - Status: Research Phase. Work Force Oregon program is looking at Dayton as their next city for sidewalk program. Issues with available contractors to provide training for the workers/students is currently holding up project.
- Research Brownfield's Integrated Planning Grant for Economic Development.
 - Research phase.
- Update the Dayton Municipal Code
 - Update Sign Code Temporary Signs
 - Status: Research phase with new planner coming on board, hoping to complete this in the spring of 2023.

Goal C – Capitalize on Dayton's facilities and resources to provide recreational and cultural opportunities.

- Set up Site Visit/Video of Country Heritage Estates Phase 2 pedestrian/bike trail with wayfinding signs.
 - Status: Need to schedule a site visit this summer due to access issues on sewer easement road.

Goal E – Engage in efficient and effective activities to promote community safety and wellness.

- Establish an Emergency Operations Response Team partnering with the Dayton School District.
 - Status: Development Phase.
- Diversity, Equity, and Inclusion Training for management level staff
 - Status: Completed. Management Staff took JEDI course through Western Oregon University.

Goal F – Enhance communications to actively engage the community.

- Migrate over to daytonoregon.gov from ci.dayton.or.us
 - o Status: Completed.
- Research Offering Bilingual classes at Community Center
 - Status: Research Phase

Strategic Plan Goals 2022-2023

Priority Ratings: 1 – Begin/Budget in the next fiscal year

2 – Accomplish/Budget for in 2-3 years

3 – Accomplish/Budget for in 3-5 years 4 – Routine – Ongoing from year to year

Goal A - Develop and maintain resilient infrastructure to support operations and meet growth.

OBJECTIVE	PRIORITY
Complete Sidewalk Improvements on Ferry Street – 9 th to Flower Lane.	1
Develop five-year plan consisting of finance strategy, design, and construction for the building	1
of new City Hall and Library in 3-5 years.	1
Evaluate funding models for establishing Pavement Management Program.	1
Design and permitting on utility bridge with infrastructure upgrades.	1
Complete Sewer Rate Study	1
Complete HWY 221 Lift Station in 18 months.	2
Complete construction of a steel truss bridge main span replacement with infrastructure	2
upgrades.	2
Adopt prioritized list of sewer line replacements to be completed on annual basis (3-4 blocks at	2
a time).	2
Create framework for resiliency plan.	2
Add aeration to Sewer Ponds 1 and 3	3
Update Water Master Plan in next 5 years.	3
Update Wastewater Master Plan in next 5 years.	3
Obtain funding for replacing the water system main transmission line from Watershed to the	3
Footbridge.	3
Acquire Funding for Fisher Farms Well Tie-In in 3-5 years.	3

Goal B — Create a livable community that is aesthetically pleasing, affordable, inviting, and with a vibrant and diverse economy.

OBJECTIVE	PRIORITY
Develop Request for Proposals (RFP) for Dayton Village property as affordable housing.	1
Add Staff to Support Economic Development (1.0 FTE)	1
Explore Special Event Permit for Private Property	1
Establish a 50/50 Sidewalk Program for Dayton Residents	1
Research Brownfield's Integrated Planning Grant for Economic Development.	1
Establish a Mural Policy to acquire murals as public art (<i>similar to the City of Salem's program</i>).	2
Establish a Transient Lodging Tax Revenue Plan.	3
Coordinate Wayfinding/Tourism Signage.	3
Update the Dayton Municipal Code	4
1. Update Sign Code - Temporary Signs	1
Continue Yard of the Month/Mayor's Beautification Program.	4
Continue Holiday Lights Competition.	4

$\label{eq:control} \textbf{Goal C-Capitalize on Dayton's facilities and resources to provide recreational and cultural opportunities.}$

OBJECTIVE	PRIORITY
Set up Site Visit/Video of Country Heritage Estates Phase 2 pedestrian/bike trail with	1
wayfinding signs.	1
Improve Alderman Park (Fencing and water feature)	2
Install lighting near court areas in city parks	2
Develop strategy for ownership of the County's Dayton Landing Park and boat ramp.	2
Acquire other half of Legion Field for development of a recreational facility.	2
Explore Accessible Playground Equipment	3

$\label{eq:GoalD-UseDayton's heritage and historic resources to forward our image as an authentic and charming town.$

OBJECTIVE	PRIORITY
Promote Friday Nights and Old Timers Weekend.	4
Research the possibility of a cell phone app for a historic tour or in a downloadable format.	4

Goal E – Engage in efficient and effective activities to promote community safety and wellness.

OBJECTIVE	PRIORITY
Establish an Emergency Operations Response Team partnering with the Dayton School District.	1
Diversity, Equity, and Inclusion Training for management level staff	1
Educate the Dayton Community in Public Safety	2

Goal F – Enhance communications to actively engage the community.

OBJECTIVE	PRIORITY
Migrate over to daytonoregon.gov from ci.dayton.or.us	1
Research Offering Bilingual classes at Community Center	1
Form Youth Advisory Council Pilot Program.	2
Complete annual city survey.	4
Coordinate communication with community groups.	4

Strategic Plan Goals - Update 2023-2024

Priority Ratings: 1 – Begin/Budget in the next fiscal year

2 – Accomplish/Budget for in 2-3 years 3 – Accomplish/Budget for in 3-5 years 4 – Routine – Ongoing from year to year

Goal A – Develop and maintain resilient infrastructure to support operations and meet growth.

OBJECTIVE	PRIORITY
Complete Sidewalk Improvements on Ferry Street – 9 th to Flower Lane.	1
Develop five-year plan consisting of finance strategy, design, and construction for the building of new City Hall and Library in 3-5 years.	<u> 43</u>
Evaluate funding models for establishing Pavement Management Program.	1
Design and permitting on utility bridge with infrastructure upgrades.	1
Complete Sewer Rate Study	1
Complete HWY 221 Lift Station in 18 months.	21
Complete construction of a steel truss bridge main span replacement with infrastructure upgrades.	2
Adopt prioritized list of sewer line replacements to be completed on annual basis (3-4 blocks at a time).	2
Create framework for resiliency plan.	2
Add aeration to Sewer Ponds 1 and 3	<u>31</u>
Update Water Master Plan-in-next 5 years.	3
Update Wastewater Master Plan-in next 5 years.	<u>31</u>
Obtain funding for replacing the water system main transmission line from Watershed to the Footbridge.	3 2
Acquire Funding for Fisher Farms Well Tie-In in 3-5 years.	3 2
Complete Inflow and Infiltration Report for DEQ	1
North Main Trunk Sewer Replacement to Address Inflow and Infiltration	<u>2</u>
Palmer Creek Waterline Replacement	<u>3</u>
Supervisory Control and Data Acquisition (SCADA) Upgrade at Water Treatment Plant	<u>1</u>
Complete Overlay of 7 th and 9 th Street (between Ferry and Ash)	<u>1</u>
Complete 8th Street Rebuild and Overlay (funding through Small City Allotment Grant)	<u>2</u>

$Goal\ B\ - Create\ a\ livable\ community\ that\ is\ aesthetically\ pleasing,\ affordable,\ inviting,\ and\ with\ a\ vibrant\ and\ diverse\ economy.$

OBJECTIVE	PRIORITY
Develop Request for Proposals (RFP) for Dayton Village property as affordable housing.	1
Add Staff to Support Economic Development (1.0 FTE)	1
Explore Special Event Permit for Private Property	1
Establish a 50/50 Sidewalk Program for Dayton Residents	1
Research Brownfield's Integrated Planning Grant for Economic Development.	<u> 12</u>
Establish a Mural Policy to acquire murals as public art (similar to the City of Salem's program).	2
Establish a Transient Lodging Tax Revenue Plan.	3
Coordinate Wayfinding/Tourism Signage.	3
Create and Administer Community Survey to Gauge Citizen Opinion on Future Development and Tourism	<u>1</u>
Strategic Planning for Future Tourism Including Branding and Development of Dayton Tourism Website	<u>1</u>
Update the Dayton Municipal Code	4

1. Update Sign Code to Include Political Signs Temporary Signs	1
2. Update Clear Vision code	1
3. Update Design Code in the Central Business Overlay Zone	_
1.4. Update Sunset Clause in Land Use Planning Chapter 7	
Continue Yard of the Month/Mayor's Beautification Program.	4
Continue Holiday Lights Competition.	4

$\label{eq:control} \textbf{Goal } C-\textbf{Capitalize on Dayton's facilities and resources to provide recreational and cultural opportunities.}$

OBJECTIVE	PRIORITY
Set up Site Visit/Video of Country Heritage Estates Phase 2 pedestrian/bike trail with wayfinding signs.	1
Improve Alderman Park (Fencing and water feature)	2
Install lighting near court areas in city parks	<u>21</u>
Develop strategy for ownership of the County's Dayton Landing Park and boat ramp.	2
Acquire other half of Legion Field for development of a recreational facility.	2
Explore Accessible Playground Equipment	<u>32</u>
Complete Parks Improvement Survey with Possible Project List	<u>1</u>
Complete Parks Master Plan	<u>1</u>
Complete Property Line Adjustments for Legion Field and City Hall properties	1

$\label{eq:control_control_control} Goal\ D-Use\ Dayton's\ heritage\ and\ historic\ resources\ to\ forward\ our\ image\ as\ an\ authentic\ and\ charming\ town.$

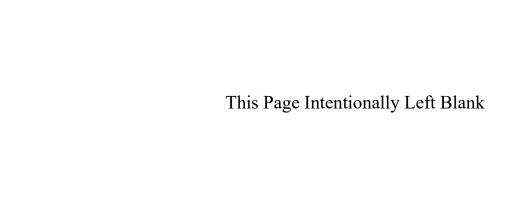
OBJECTIVE	PRIORITY
Promote Friday Nights and Old Timers Weekend.	4
Research the possibility of a cell phone app for a historic tour or in a downloadable format.	4
GIS Historical Story Map for Dayton and Brookside Cemetery – "Tales of Dayton's Pioneers" through Certified Local Government Grant	<u>1</u>
Bring back Cinco de Mayo Annual Event with Parade	<u>1</u>

Goal E – Engage in efficient and effective activities to promote community safety and wellness.

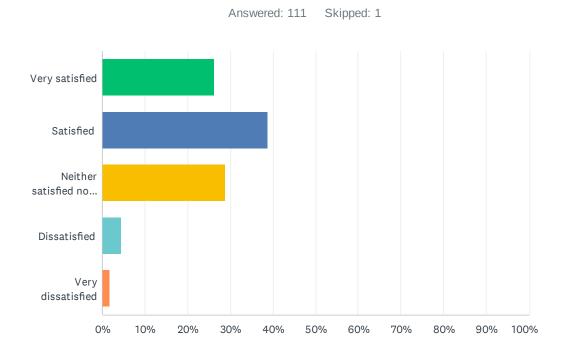
OBJECTIVE	PRIORITY
Establish an Emergency Operations Response Team partnering with the Dayton School District.	1
Diversity, Equity, and Inclusion Training for management level staff	1
Educate the Dayton Community in Public Safety	2

$\label{eq:Goal} \textbf{F}-\textbf{Enhance communications to actively engage the community.}$

OBJECTIVE	PRIORITY			
Migrate over to daytonoregon.gov from ci.dayton.or.us	1			
Research Offering Bilingual classes at Community Center				
Form Youth Advisory Council Pilot Program.				
Complete annual city survey.				
Coordinate communication with community groups.				
E-Permitting Software Installation with Online Payment Option				



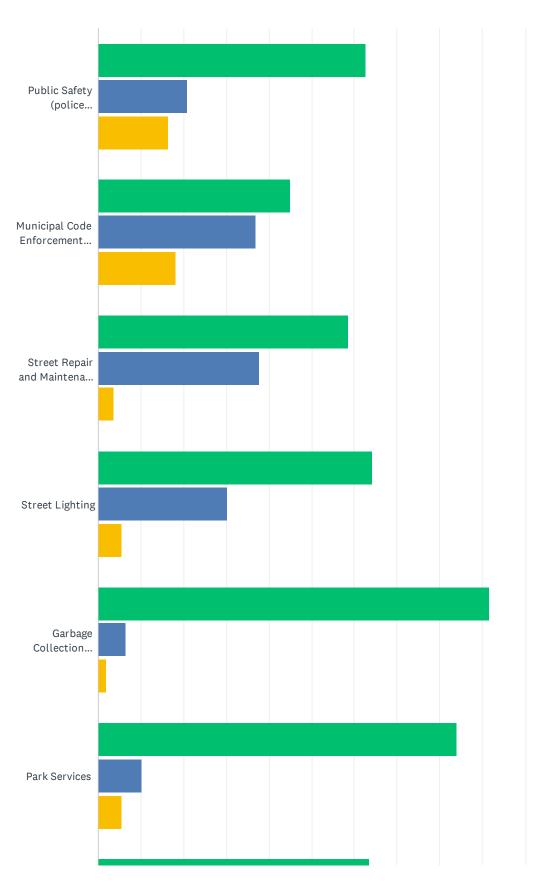
Q1 How would you rate your overall satisfaction with the services provided by the City of Dayton?

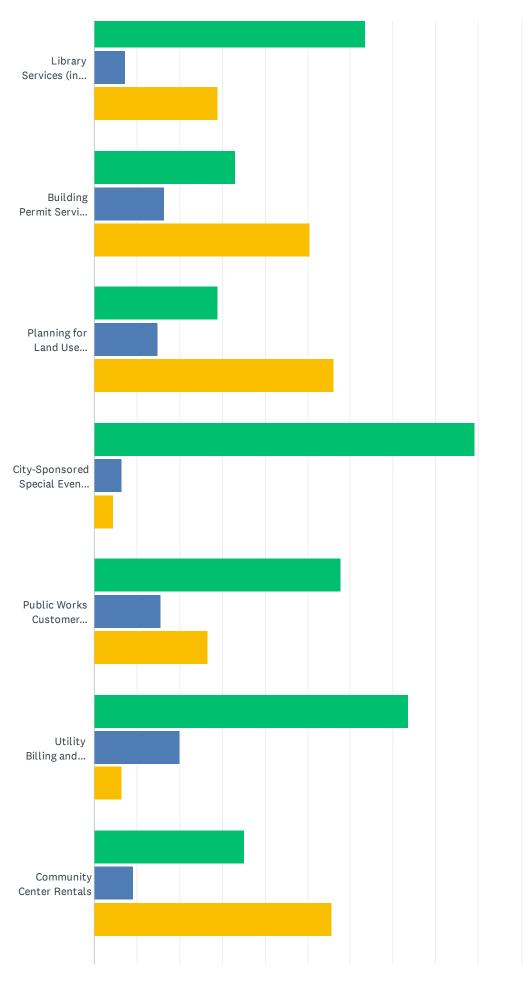


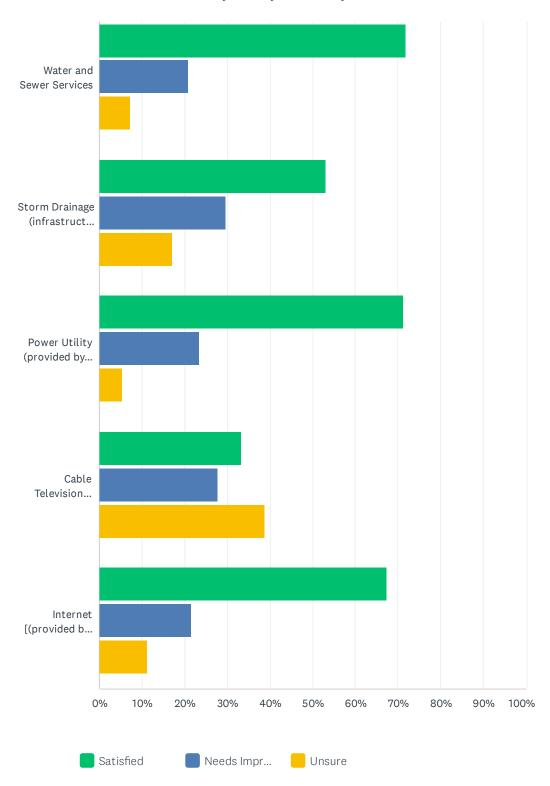
ANSWER CHOICES	RESPONSES
Very satisfied	26.13% 29
Satisfied	38.74% 43
Neither satisfied nor dissatisfied	28.83% 32
Dissatisfied	4.50% 5
Very dissatisfied	1.80% 2
TOTAL	111

Q2 How satisfied are you with the following city services?





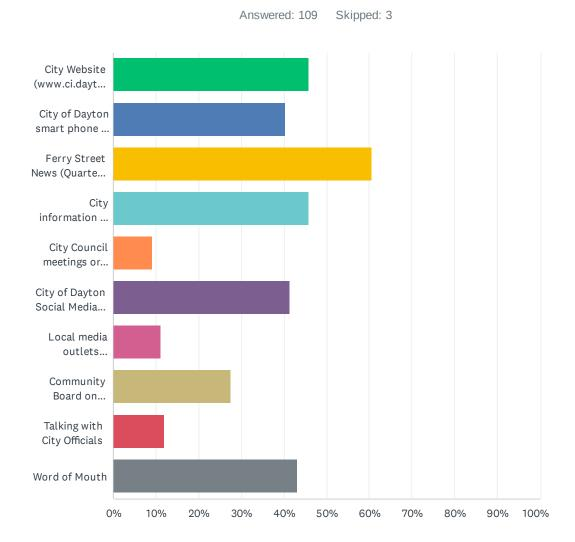




City of Dayton Survey 2022

	SATISFIED	NEEDS IMPROVEMENT	UNSURE	TOTAL	WEIGHTED AVERAGE
Public Safety (police services contracted through the Yamhill County Sheriff's Office)	62.73% 69	20.91% 23	16.36% 18	110	1.25
Municipal Code Enforcement (complaint driven regarding noise, animals, noxious vegetation, junk, parking, etc.)	45.05% 50	36.94% 41	18.02% 20	111	1.45
Street Repair and Maintenance	58.56% 65	37.84% 42	3.60%	111	1.39
Street Lighting	64.22% 70	30.28% 33	5.50% 6	109	1.32
Garbage Collection (contracted through Recology)	91.74% 100	6.42%	1.83%	109	1.07
Park Services	84.11% 90	10.28% 11	5.61%	107	1.11
Library Services (in partnership with Chemeketa Cooperative Regional Library Service - CCRLS)	63.64% 70	7.27% 8	29.09%	110	1.10
Building Permit Services (application processing to building inspector services contracted through the City of Newberg)	33.03% 36	16.51% 18	50.46% 55	109	1.33
Planning for Land Use Services (contracted through Mid- Willamette Valley Council of Governments)	28.97% 31	14.95% 16	56.07% 60	107	1.34
City-Sponsored Special Events (Dayton Friday Nights, Old Timer's Weekend, Breakfast with Santa, Tree Lighting, etc.)	89.09% 98	6.36%	4.55% 5	110	1.07
Public Works Customer Service	57.80% 63	15.60% 17	26.61% 29	109	1.21
Utility Billing and Customer Service (water and sewer services)	73.64% 81	20.00%	6.36%	110	1.21
Community Center Rentals	35.19% 38	9.26%	55.56% 60	108	1.21
Water and Sewer Services	71.82% 79	20.91%	7.27%	110	1.23
Storm Drainage (infrastructure designed to drain excess rain and ground water from impervious surfaces like paved streets, parking lots, sidewalks, and roofs.)	53.15% 59	29.73% 33	17.12% 19	111	1.36
Power Utility (provided by PGE)	71.17% 79	23.42% 26	5.41%	111	1.25
Cable Television (provided by Comcast)	33.33%	27.78% 30	38.89% 42	108	1.45
Internet [(provided by Online NW/Comcast/Ziply (formerly Frontier)]	67.29% 72	21.50%	11.21% 12	107	1.24

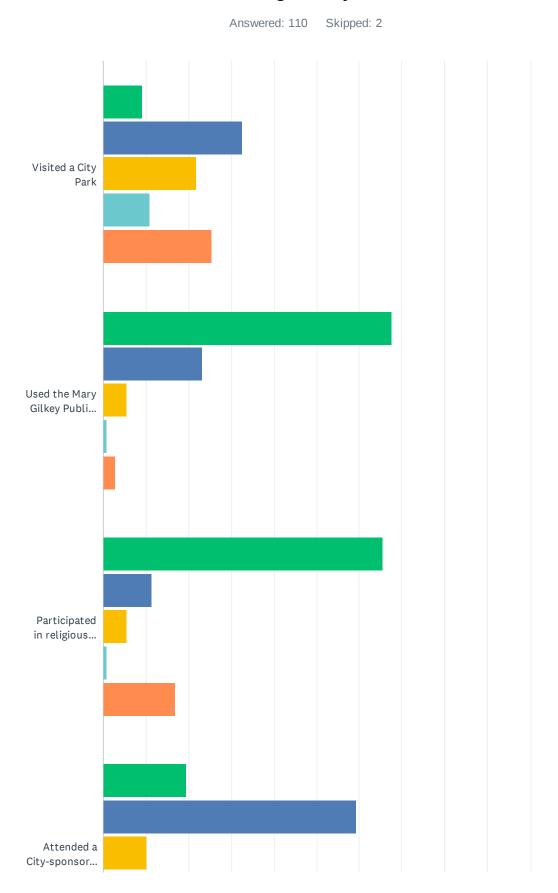
Q3 How do you receive or access information from the City of Dayton? Please select all that apply.

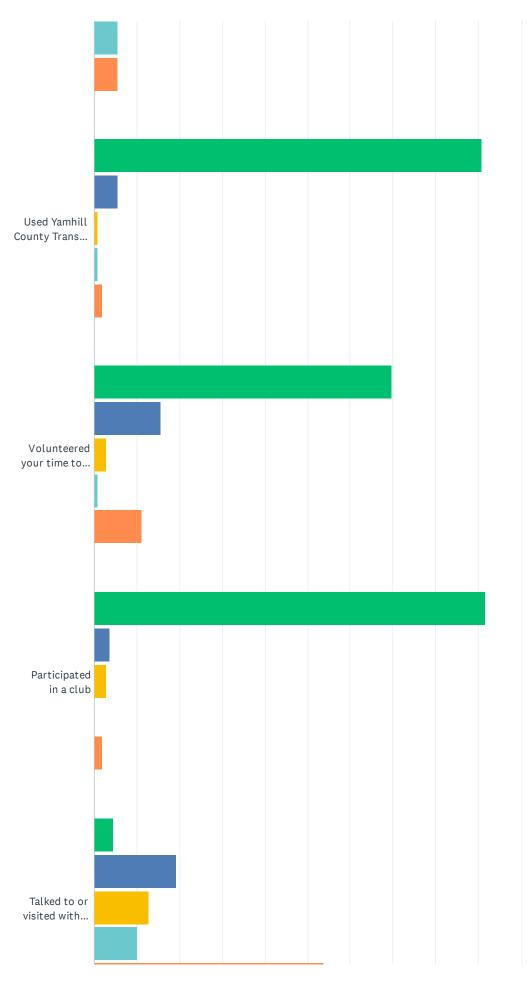


City of Dayton Survey 2022

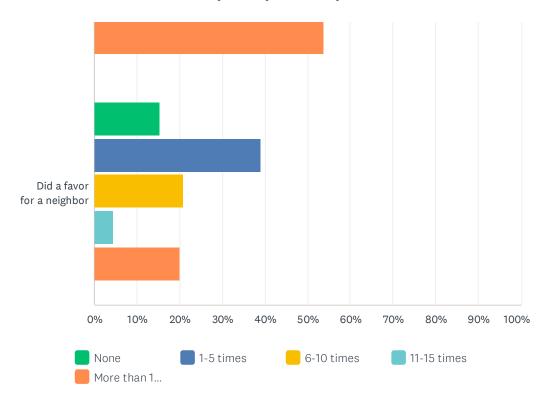
ANSWER CHOICES	RESPONSES	
City Website (www.ci.dayton.or.us)	45.87%	50
City of Dayton smart phone app (available on google play and app store)	40.37%	44
Ferry Street News (Quarterly Newsletter)	60.55%	66
City information on brochures or water bill	45.87%	50
City Council meetings or other public meetings	9.17%	10
City of Dayton Social Media (Facebook, Instagram, Twitter)	41.28%	45
Local media outlets (Newspaper, radio)	11.01%	12
Community Board on Facebook	27.52%	30
Talking with City Officials	11.93%	13
Word of Mouth	43.12%	47
Total Respondents: 109		

Q4 In the last 12 months, about how many times have you done any of the following in Dayton?



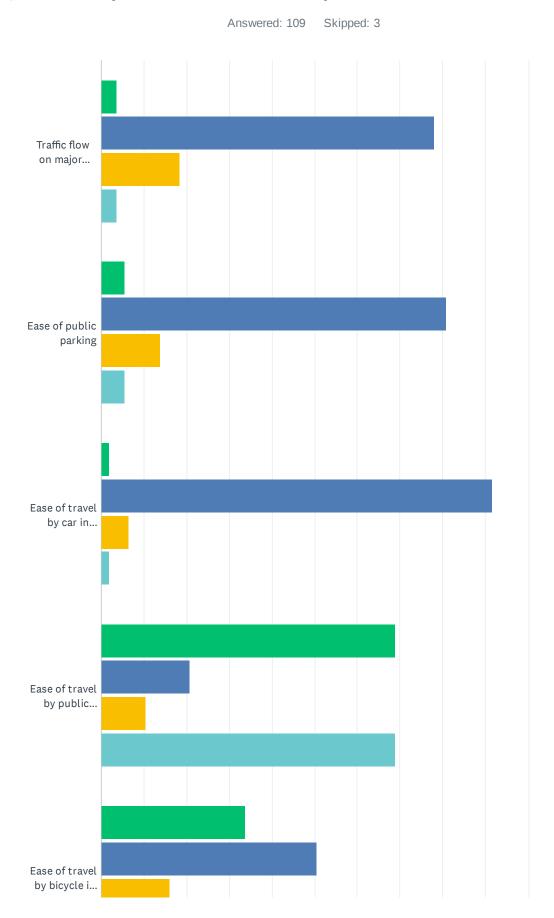


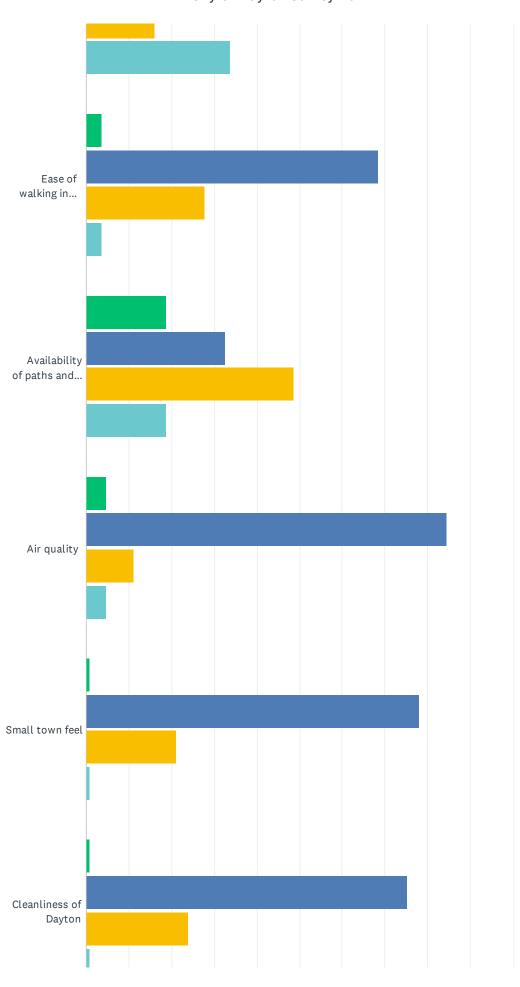
City of Dayton Survey 2022

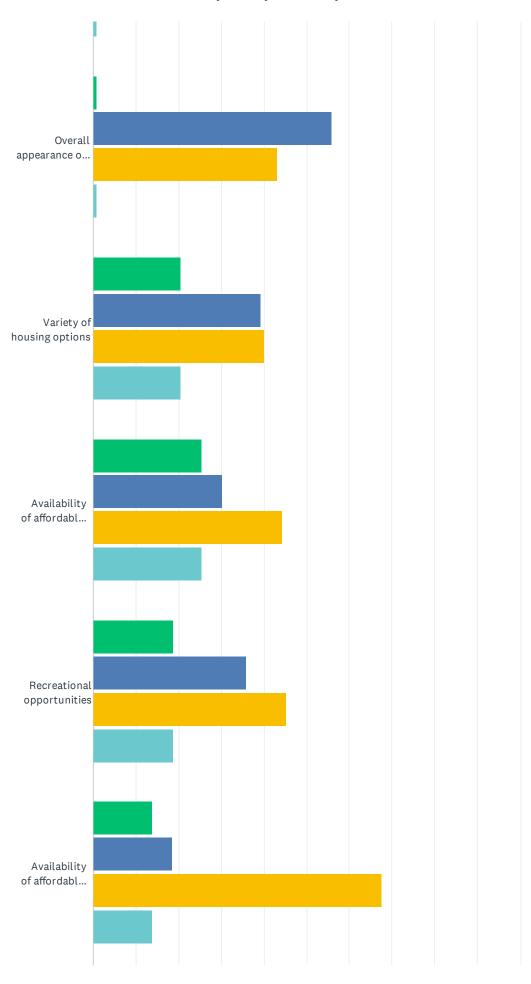


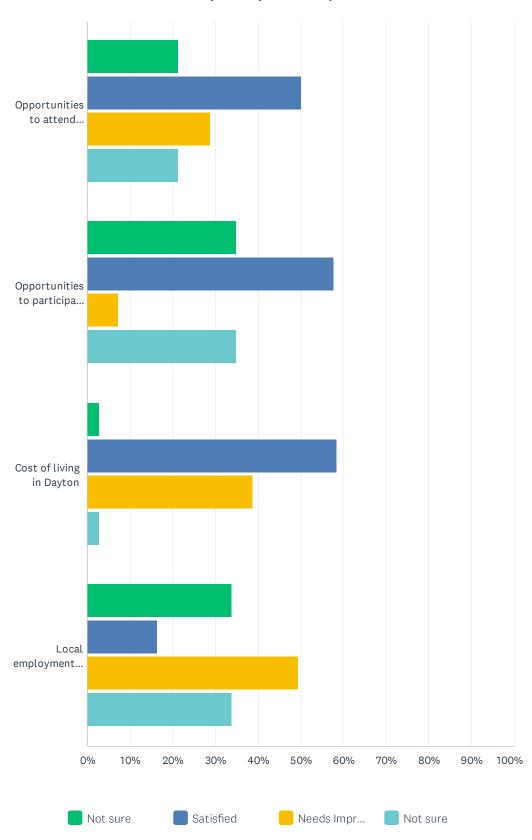
	NONE	1-5 TIMES	6-10 TIMES	11-15 TIMES	MORE THAN 15 TIMES	TOTAL
Visited a City Park	9.09% 10	32.73% 36	21.82% 24	10.91% 12	25.45% 28	110
Used the Mary Gilkey Public Library	67.59% 73	23.15% 25	5.56% 6	0.93%	2.78%	108
Participated in religious or spiritual activities in Dayton	65.42% 70	11.21% 12	5.61% 6	0.93%	16.82% 18	107
Attended a City-sponsored event	19.44% 21	59.26% 64	10.19% 11	5.56% 6	5.56% 6	108
Used Yamhill County Transit instead of driving	90.83%	5.50% 6	0.92% 1	0.92%	1.83%	109
Volunteered your time to some group/activity in Dayton	69.72% 76	15.60% 17	2.75%	0.92%	11.01% 12	109
Participated in a club	91.67% 99	3.70%	2.78%	0.00%	1.85%	108
Talked to or visited with your immediate neighbors	4.55% 5	19.09% 21	12.73% 14	10.00% 11	53.64% 59	110
Did a favor for a neighbor	15.45% 17	39.09% 43	20.91%	4.55% 5	20.00% 22	110

Q5 As a Dayton resident, how do you feel about the following?





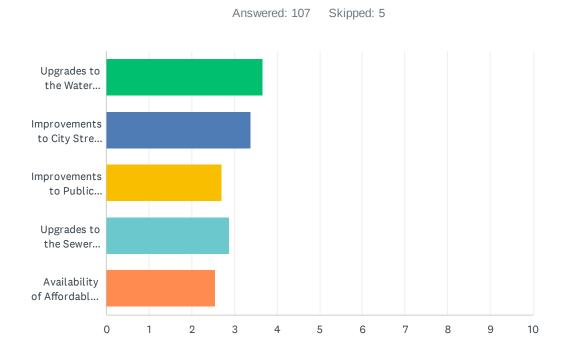




City of Dayton Survey 2022

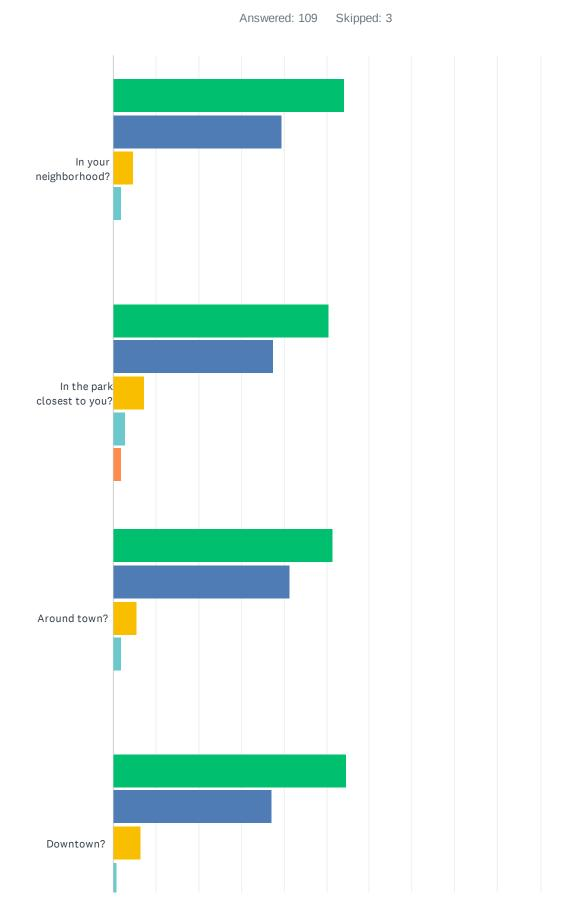
	NOT SURE	SATISFIED	NEEDS IMPROVEMENT	NOT SURE	TOTAL	WEIGHTED AVERAGE
Traffic flow on major streets	3.67% 4	77.98% 85	18.35% 20	3.67% 4	109	1.19
Ease of public parking	5.50% 6	80.73% 88	13.76% 15	5.50% 6	109	1.15
Ease of travel by car in Dayton	1.85% 2	91.67% 99	6.48% 7	1.85% 2	108	1.07
Ease of travel by public transportation in Dayton	68.87% 73	20.75% 22	10.38% 11	68.87% 73	106	1.33
Ease of travel by bicycle in Dayton	33.64% 36	50.47% 54	15.89% 17	33.64% 36	107	1.24
Ease of walking in Dayton	3.70% 4	68.52% 74	27.78% 30	3.70%	108	1.29
Availability of paths and walking trails	18.69% 20	32.71% 35	48.60% 52	18.69% 20	107	1.60
Air quality	4.59% 5	84.40% 92	11.01% 12	4.59% 5	109	1.12
Small town feel	0.92% 1	77.98% 85	21.10% 23	0.92%	109	1.21
Cleanliness of Dayton	0.92% 1	75.23% 82	23.85% 26	0.92%	109	1.24
Overall appearance of Dayton	0.92% 1	55.96% 61	43.12% 47	0.92%	109	1.44
Variety of housing options	20.56% 22	39.25% 42	40.19% 43	20.56%	107	1.51
Availability of affordable quality housing	25.47% 27	30.19% 32	44.34% 47	25.47% 27	106	1.59
Recreational opportunities	18.87% 20	35.85% 38	45.28% 48	18.87% 20	106	1.56
Availability of affordable quality food	13.89% 15	18.52% 20	67.59% 73	13.89% 15	108	1.78
Opportunities to attend cultural/arts/music activities	21.30% 23	50.00% 54	28.70% 31	21.30% 23	108	1.36
Opportunities to participate in religious or spiritual events and activities	34.86% 38	57.80% 63	7.34% 8	34.86% 38	109	1.11
Cost of living in Dayton	2.78%	58.33% 63	38.89% 42	2.78%	108	1.40
Local employment opportunities	33.94% 37	16.51% 18	49.54% 54	33.94% 37	109	1.75

Q6 Please rank how much of a priority it should be for the City to address each of the following in the next 5 years.

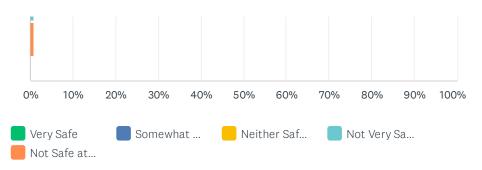


	1	2	3	4	5	TOTAL	SCORE
Upgrades to the Water System	38.30%	19.15%	21.28%	13.83%	7.45%		
	36	18	20	13	7	94	3.67
Improvements to City Streets and Sidewalks	24.24%	26.26%	25.25%	13.13%	11.11%		
	24	26	25	13	11	99	3.39
Improvements to Public Safety (Police Services)	15.46%	15.46%	20.62%	21.65%	26.80%		
	15	15	20	21	26	97	2.71
Upgrades to the Sewer System	7.14%	26.53%	23.47%	31.63%	11.22%		
	7	26	23	31	11	98	2.87
Availability of Affordable Housing	20.59%	11.76%	9.80%	18.63%	39.22%		
	21	12	10	19	40	102	2.56

Q7 How would you rate your overall feeling of safety in Dayton?



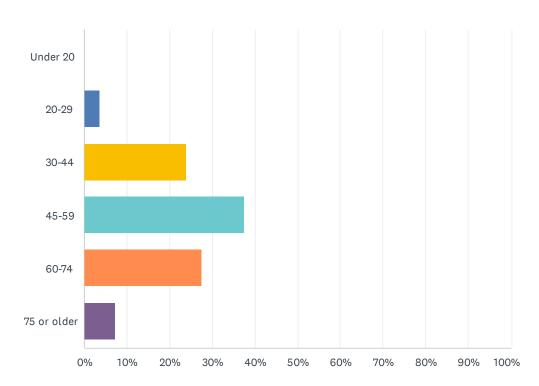
City of Dayton Survey 2022



	VERY SAFE	SOMEWHAT SAFE	NEITHER SAFE OR UNSAFE	NOT VERY SAFE	NOT SAFE AT ALL	TOTAL	WEIGHTED AVERAGE
In your neighborhood?	54.13% 59	39.45% 43	4.59% 5	1.83%	0.00%	109	1.54
In the park closest to you?	50.46% 55	37.61% 41	7.34% 8	2.75%	1.83%	109	1.68
Around town?	51.38% 56	41.28% 45	5.50% 6	1.83%	0.00%	109	1.58
Downtown?	54.63% 59	37.04% 40	6.48% 7	0.93%	0.93%	108	1.56

Q8 What is your age?

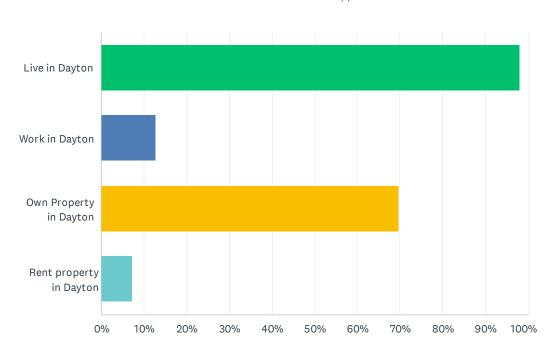
Answered: 109 Skipped: 3



ANSWER CHOICES	RESPONSES	
Under 20	0.00%	0
20-29	3.67%	4
30-44	23.85%	26
45-59	37.61%	41
60-74	27.52%	30
75 or older	7.34%	8
TOTAL		109

Q9 Do you: (check all that apply)

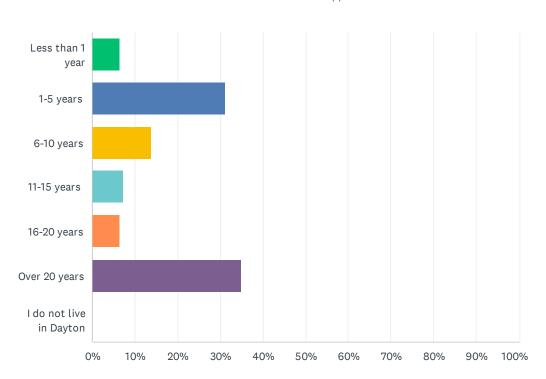




ANSWER CHOICES	RESPONSES	
Live in Dayton	98.17%	107
Work in Dayton	12.84%	14
Own Property in Dayton	69.72%	76
Rent property in Dayton	7.34%	8
Total Respondents: 109		

Q10 How long have you lived in Dayton?





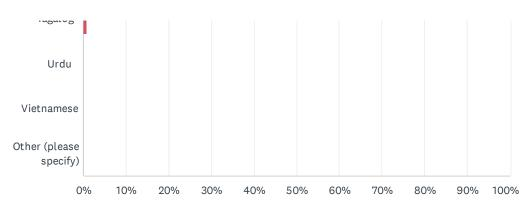
ANSWER CHOICES	RESPONSES
Less than 1 year	6.42%
1-5 years	31.19% 34
6-10 years	13.76%
11-15 years	7.34%
16-20 years	6.42%
Over 20 years	34.86% 38
I do not live in Dayton	0.00%
TOTAL	109

Q11 In what language do you speak most often?





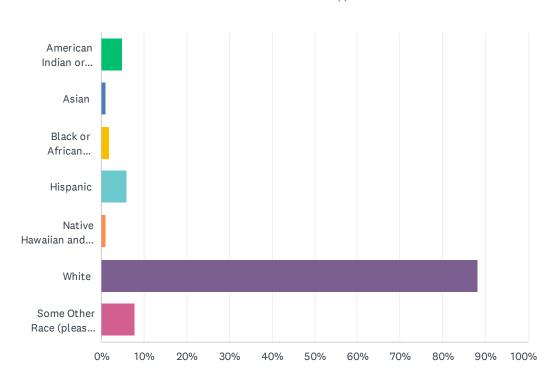
City of Dayton Survey 2022



ANSWER CHOICES	RESPONSES	
Arabic	0.00%	0
Armenian	0.00%	0
Chinese	0.00%	0
English	98.18%	108
French	0.00%	0
Haitian Creole	0.00%	0
German	0.00%	0
Greek	0.00%	0
Gujarati	0.00%	0
Hindi	0.00%	0
Italian	0.00%	0
Japanese	0.00%	0
Korean	0.00%	0
Persian	0.00%	0
Polish	0.00%	0
Portuguese	0.00%	0
Russian	0.00%	0
Spanish	0.91%	1
Tagalog	0.91%	1
Urdu	0.00%	0
Vietnamese	0.00%	0
Other (please specify)	0.00%	0
TOTAL		110

Q12 What is your ethnicity? (Please select all that apply.)



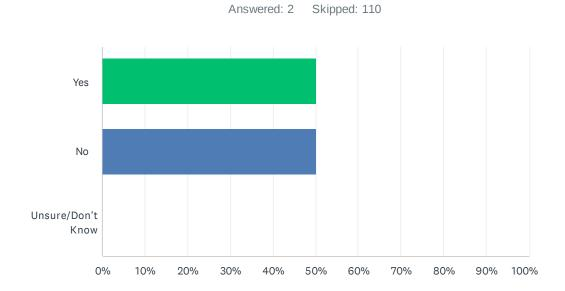


ANSWER CHOICES	RESPONSES	
American Indian or Alaska Native	4.90%	5
Asian	0.98%	1
Black or African American	1.96%	2
Hispanic	5.88%	6
Native Hawaiian and Pacific Islander	0.98%	1
White	88.24%	90
Some Other Race (please specify)	7.84%	8
Total Respondents: 102		

Q13 Thank you for completing the City of Dayton annual community survey. Please use the comment box below to provide any additional feedback not covered in the questions above.

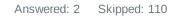
Answered: 35 Skipped: 77

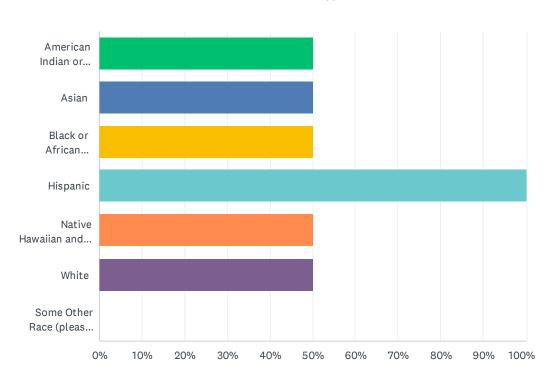
Q14 Do you feel the City does a good job of communicating with residents that speak languages other than English?



ANSWER CHOICES	RESPONSES	
Yes	50.00%	1
No	50.00%	1
Unsure/Don't Know	0.00%	0
TOTAL		2

Q15 What is your ethnicity? (Please select all that apply.)





ANSWER CHOICES	RESPONSES	
American Indian or Alaska Native	50.00%	1
Asian	50.00%	1
Black or African American	50.00%	1
Hispanic	100.00%	2
Native Hawaiian and Pacific Islander	50.00%	1
White	50.00%	1
Some Other Race (please specify)	0.00%	0
Total Respondents: 2		

Q16 Thank you for completing the City of Dayton annual community survey. Please use the comment box below to provide any additional feedback not covered in the questions above.

Answered: 1 Skipped: 111

Q13 Thank you for completing the City of Dayton annual community survey. Please use the comment box below to provide any additional feedback not covered in the questions above.

Answered: 35 Skipped: 77

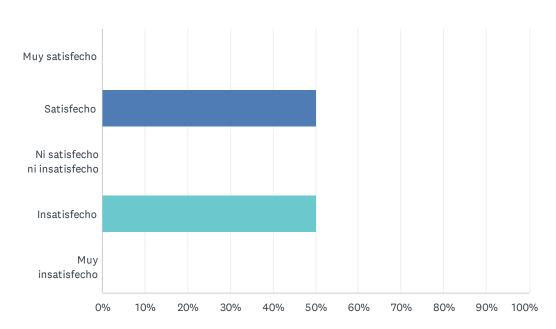
#	RESPONSES	DATE
1	all good	1/15/2023 9:55 PM
2	I Love the small town feel that Dayton provides. I do wish that we provided more job opportunities, social events (town dances on Saturday or Sunday nights for families to attend??), and more convenient public transit offered on weekends. I also would like to see the cities resources expand in a great way. A Huge Thank You for Bingo, the clothing closet and the money and efforts put into community events like the summer clean up event and the Friday nights in the park. Keep up the good work. Could we consider doing more town events throughout the winter to encourage families to get out?	1/15/2023 8:06 PM
3	I would like to see Dayton provide a booklet on what clubs and services are provided for the senior population.	1/4/2023 2:42 PM
4	Renovation of buildings downtown to allow for businesses that can provide useful goods and services should be an active priority that the community is kept informed about.	12/27/2022 8:15 PM
5	This survey is a kitchen sink approach, i.e. Ask about everything. It does not drill down enough into anything. I don't perceive the value is high. Public safety should be fine if I don't feel safe where/ why do I feel unsafe? If I want improvement in sewer- in what areas or for what? Be careful using these results, please.	12/27/2022 6:00 PM
6	When doing land swap you need more information to the landowners to be fully informed. Also upgrading water and sewer before spending time on a land swap make sure you have funds or grant to cover the cost.	12/27/2022 5:17 PM
7	What good is a sheriff who is never around.	12/27/2022 4:20 PM
8	We need more restaurants and shops in the empty buildings downtown. After losing Archie's, Loneatar and the Blockhouse there is no variety.	12/27/2022 3:05 PM
9	The city of Dayton in regards to retail/restaurant industries is dead. There is no true grocery, shopping, or retail in Dayton. The sewer bill went up \$50 a month approximately with no explanation. City management and leadership and school district is as clicky as a high school. If you have the correct last name you're fine. If you do not do not expect anything special out of this community.	12/27/2022 2:15 PM
10	We have personally lived in Dayton less than a year, but my parents were here from 1990 to 2022.	12/27/2022 2:09 PM
11	Good job on the start to improv	12/26/2022 6:59 PM
12	Need to stop people from parking on sidewalks. (221 & Church)	12/24/2022 9:07 AM
13	None	12/23/2022 11:18 AM
14	The unsure is N/A for my answers	12/22/2022 8:50 PM
15	everyone is working hard to make Dayton a great community!	12/22/2022 5:49 PM
16	Focusing on development for commercial and housing needs to be a priority. If we have no structures for businesses to provide services/retail/food and haven't the availability of affordable housing necessary to bring in or support, there is no growth.	12/22/2022 2:37 PM
17	Money should be spent on the library and park	12/22/2022 2:31 PM
18	Water rates way to high	12/22/2022 2:09 PM

City of Dayton Survey 2022

19	I am fortunate to live in the best neighborhood community. Our neighbors are the best and I consider them all friends and know that's we are always there and looking out for each other and eachother's property. I love it here. I love Dayton and how it really does have such loyalty. Everyone always looking out for each other. But The water quality is a bit rough. And if that is my wonky complaint-I will take it. I am grateful.	12/22/2022 1:02 PM
20	Please fix up downtown!!!	12/22/2022 12:07 PM
21	Police need to monitor high school student drivers. When I have put in a concern about drivers driving too fast on my street, I have not always received a response.	12/22/2022 11:53 AM
22	Downtown buildings/business need to be a priority!!!	12/22/2022 11:39 AM
23	We can all improve the visual image of our lots. We do need to use commercial bldgs, know that is underway.	12/22/2022 11:37 AM
24	Please do something about the water, it is so gross. People need to clean up after their animals, there is dog poop everywhere. And there are so many stray cats. They are destroying the paint on our cars.	12/22/2022 11:27 AM
25	The events in the park and in town are very fun and welcoming. This is a great community. I'm very glad I moved here 3.5 years ago.	12/22/2022 11:24 AM
26	YOU PEOPLE ARE COWARDS YOU DIDNT PUT A OPTION FOR UNHAPPY YOU PUT UNSURE, YOUR SURVEY IS BOGGUS. HAPPY HOLIDAYS.	12/22/2022 10:46 AM
27	Fix foot bridge	12/22/2022 10:45 AM
28	I would like to eat and shop local but we lack stores/restaurants and the ones we do have make you feel unwelcome if you aren't a lifelong resident here or if you don't have family ties to the community. Business owners also shove their political views down your throat and that's not enjoyable.	12/22/2022 10:44 AM
29	There are a lot of oversized lots in Dayton. Building a house on one is almost impossible because of city requirements which change throughout the process. Very frustrating.	12/22/2022 10:11 AM
30	Need overall improvements at the boat ramp, ramp repair or replaced, parking, picnic tables, lighting	12/22/2022 10:03 AM
31	Friday nights at the park are fantastic	12/22/2022 9:58 AM
32	Please consider a center line on Ash St/Rd. People drive to fast and do not respect their own side of the street.	12/22/2022 9:39 AM
33	We really need more businesses in Dayton. Seifert and Juanita's are not enough! Lots of vacant space that needs to be filled!!	12/22/2022 9:37 AM
34	Attention to speeding, thefts and drunks. More funding for fire department. How can we get with mac water and light? My power bill shot up to 500 this month.	12/22/2022 9:35 AM
35	The Christmas lights in the park look very nice. I'm very disappointed that all the businesses in the block that housed the bank, Putt's market, etc, remain closed for so long. Downtown seems to be dying again.	12/19/2022 12:47 PM

Q1 ¿Cómo calificaría su satisfacción general con los servicios proporcionados por la Ciudad de Dayton?

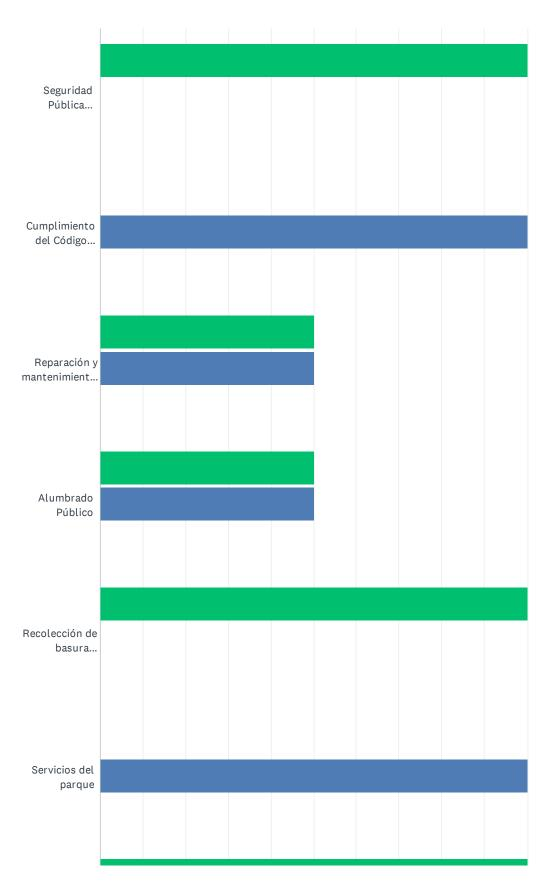


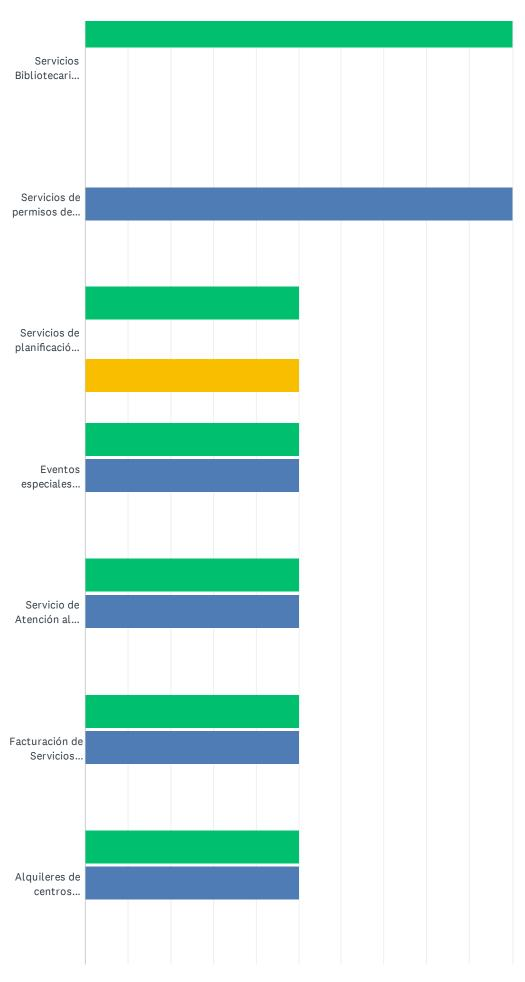


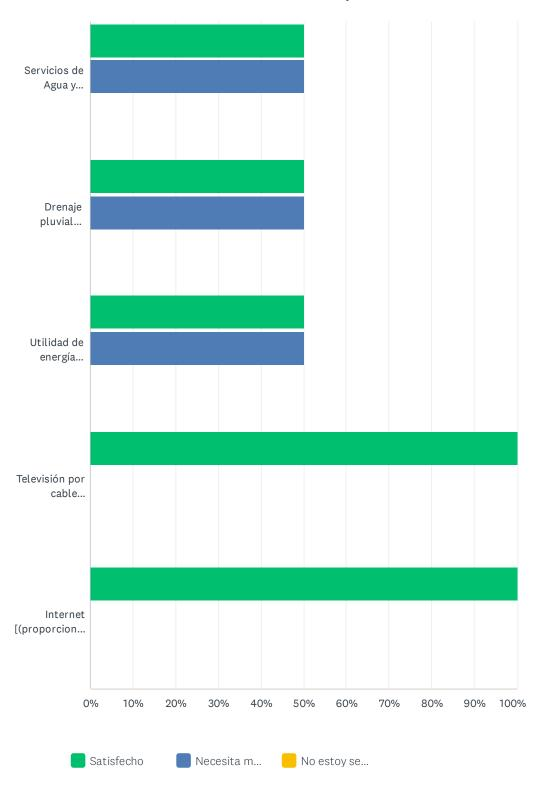
ANSWER CHOICES	RESPONSES	
Muy satisfecho	0.00%	0
Satisfecho	50.00%	1
Ni satisfecho ni insatisfecho	0.00%	0
Insatisfecho	50.00%	1
Muy insatisfecho	0.00%	0
TOTAL		2

Q2 ¿Qué tan satisfecho está con los siguientes servicios de la ciudad?





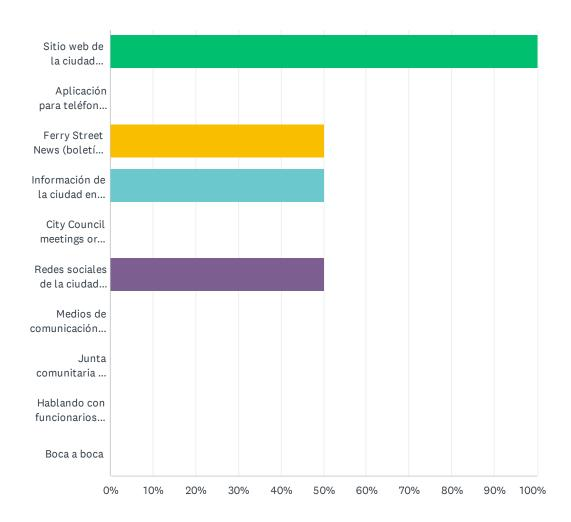




	SATISFECHO	NECESITA MEJORAR	NO ESTOY SEGURO	TOTAL	WEIGHTED AVERAGE
Seguridad Pública (servicios de policía contratados a través de la Oficina del Sheriff del Condado de Yamhill)	100.00% 2	0.00%	0.00%	2	1.00
Cumplimiento del Código Municipal (denuncia por ruido, animales, vegetación nociva, basura, estacionamiento, etc.)	0.00%	100.00%	0.00%	2	2.00
Reparación y mantenimiento de calles	50.00% 1	50.00% 1	0.00%	2	1.50
Alumbrado Público	50.00%	50.00%	0.00%	2	1.50
Recolección de basura (contratada a través de Recology)	100.00%	0.00%	0.00%	2	1.00
Servicios del parque	0.00%	100.00%	0.00%	2	2.00
Servicios Bibliotecarios (en asociación con el Servicio Bibliotecario Regional Cooperativo Chemeketa - CCRLS)	100.00%	0.00%	0.00%	2	1.00
Servicios de permisos de construcción (procesamiento de solicitudes para los servicios de inspección de edificios contratados a través de la ciudad de Newberg)	0.00%	100.00%	0.00%	2	2.00
Servicios de planificación para el uso de la tierra (contratados a través del Consejo de Gobiernos de Mid-Willamette Valley)	50.00%	0.00%	50.00%	2	1.00
Eventos especiales patrocinados por la ciudad (Dayton Friday Nights, Old Timer's Weekend, Breakfast with Santa, Tree Lighting, etc.)	50.00% 1	50.00%	0.00%	2	1.50
Servicio de Atención al Cliente de Obras Públicas	50.00%	50.00%	0.00%	2	1.50
Facturación de Servicios Públicos y Atención al Cliente (servicios de agua y alcantarillado)	50.00%	50.00%	0.00%	2	1.50
Alquileres de centros comunitarios	50.00%	50.00%	0.00%	2	1.50
Servicios de Agua y Alcantarillado	50.00%	50.00%	0.00%	2	1.50
Drenaje pluvial (infraestructura diseñada para drenar el exceso de lluvia y agua subterránea de superficies impermeables como calles pavimentadas, estacionamientos, aceras y techos).	50.00%	50.00%	0.00%	2	1.50
Utilidad de energía (proporcionada por PGE)	50.00%	50.00%	0.00%	2	1.50
Televisión por cable (proporcionada por Comcast)	100.00%	0.00%	0.00%	2	1.00
Internet [(proporcionado por Online NW/Comcast/Ziply (anteriormente Frontier)]	100.00%	0.00%	0.00%	2	1.00

Q3 ¿Cómo recibe o accede a la información de la ciudad de Dayton? Por favor seleccione todas las respuestas válidas.

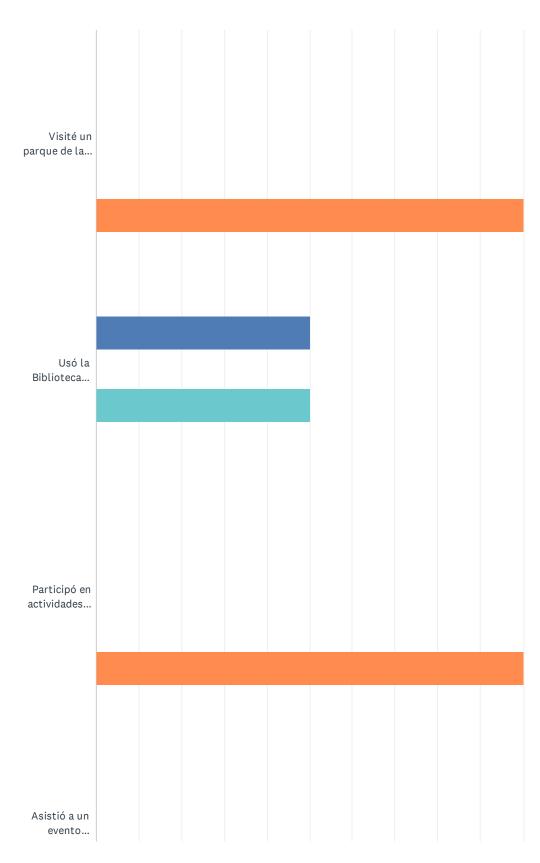


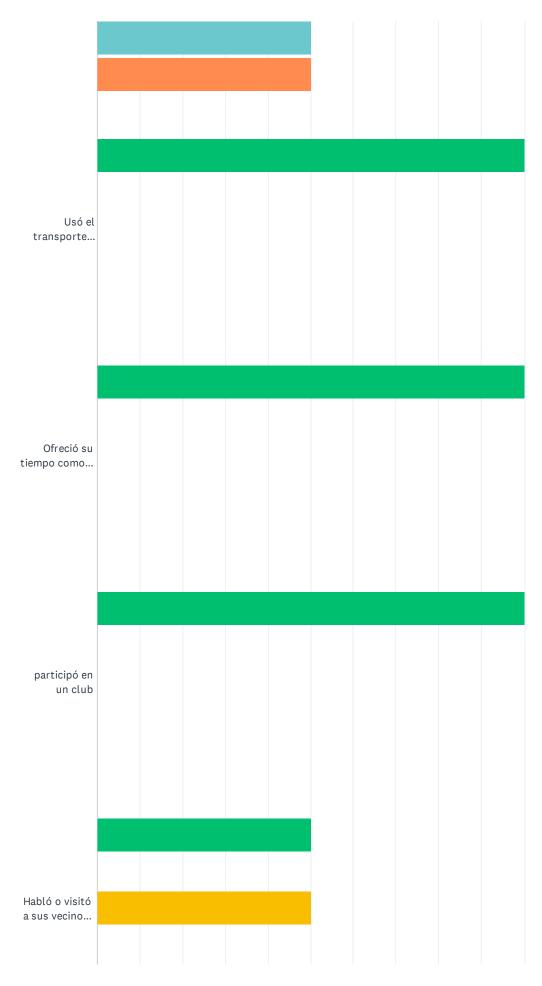


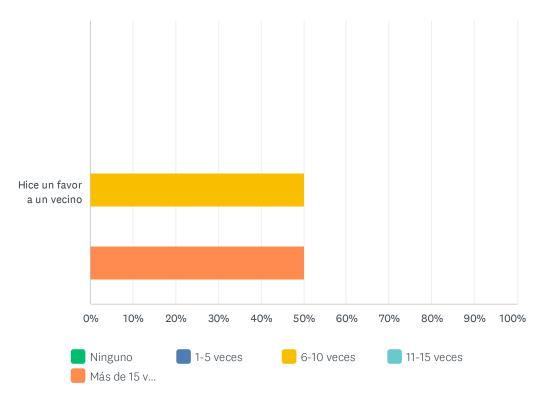
ANSWER CHOICES	RESPONSE	ES
Sitio web de la ciudad (www.ci.dayton.or.us)	100.00%	2
Aplicación para teléfonos inteligentes de la ciudad de Dayton (disponible en Google Play y App Store)	0.00%	0
Ferry Street News (boletín trimestral)	50.00%	1
Información de la ciudad en folletos o factura de agua	50.00%	1
City Council meetings or other public meetings	0.00%	0
Redes sociales de la ciudad de Dayton (Facebook, Instagram, Twitter)	50.00%	1
Medios de comunicación locales (periódicos, radio)	0.00%	0
Junta comunitaria en Facebook	0.00%	0
Hablando con funcionarios de la ciudad	0.00%	0
Boca a boca	0.00%	0
Total Respondents: 2		

Q4 En los últimos 12 meses, ¿cuántas veces ha hecho algo de lo siguiente en Dayton?





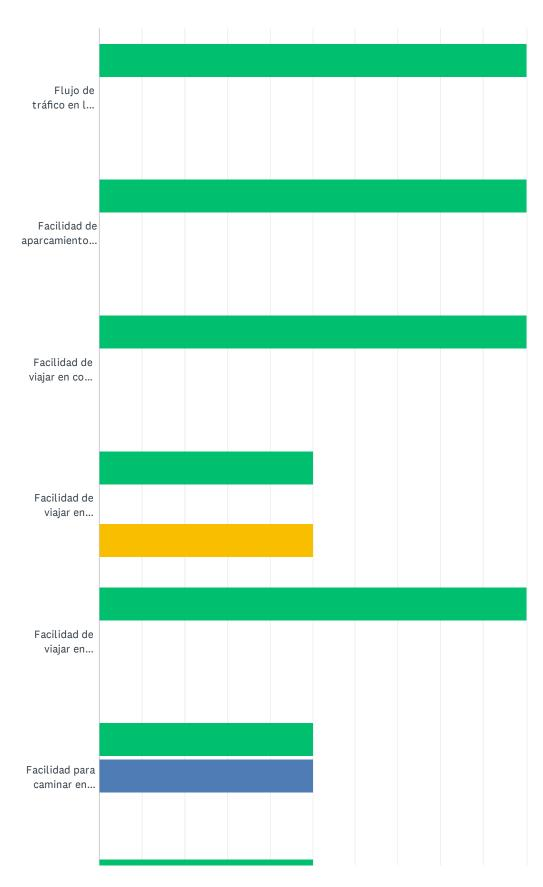


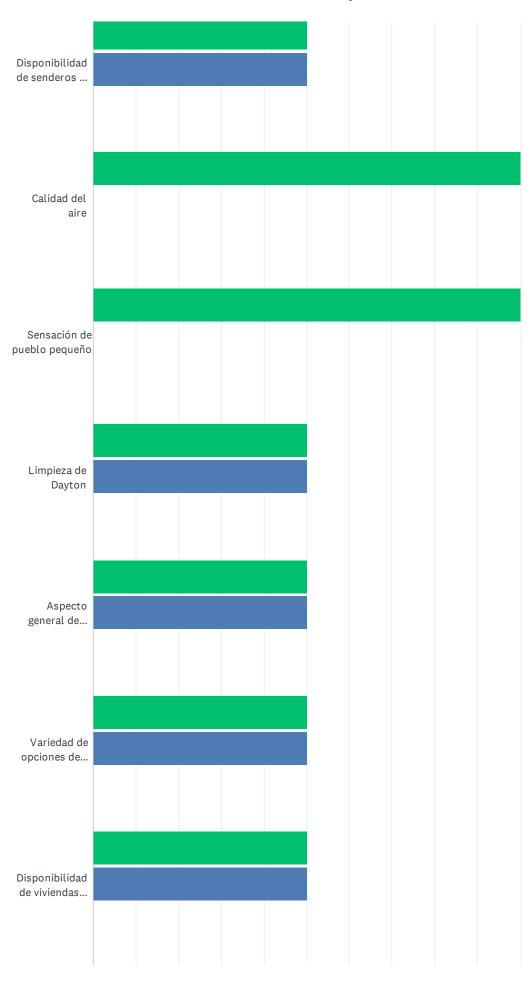


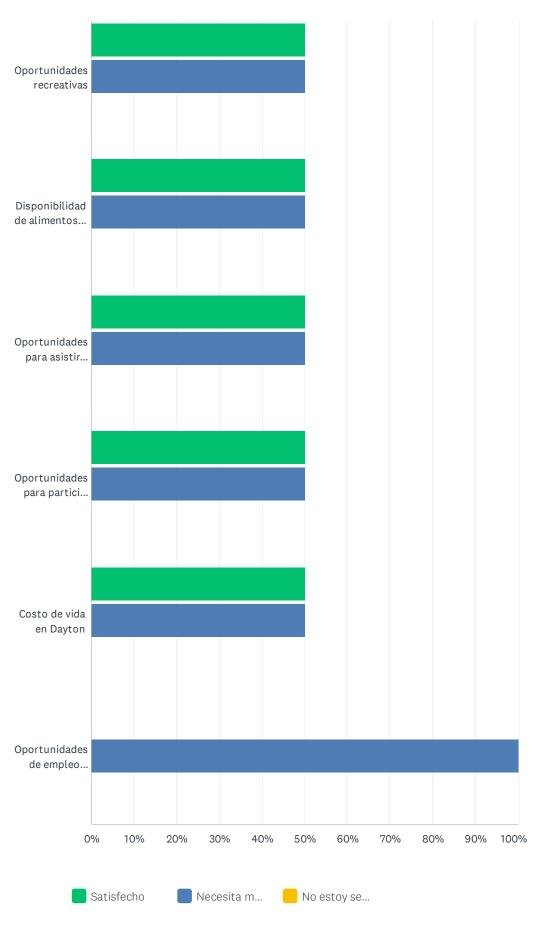
	NINGUNO	1-5 VECES	6-10 VECES	11-15 VECES	MÁS DE 15 VECES	TOTAL
Visité un parque de la ciudad	0.00%	0.00%	0.00%	0.00%	100.00% 2	2
Usó la Biblioteca Pública Mary Gilkey	0.00%	50.00%	0.00%	50.00% 1	0.00%	2
Participó en actividades religiosas o espirituales en Dayton	0.00%	0.00%	0.00%	0.00%	100.00%	2
Asistió a un evento patrocinado por la ciudad	0.00%	0.00%	0.00%	50.00%	50.00% 1	2
Usó el transporte público del condado de Yamhill en lugar de conducir	100.00%	0.00%	0.00%	0.00%	0.00%	2
Ofreció su tiempo como voluntario para algún grupo/actividad en Dayton	100.00%	0.00%	0.00%	0.00%	0.00%	2
participó en un club	100.00%	0.00%	0.00%	0.00%	0.00%	2
Habló o visitó a sus vecinos inmediatos	50.00%	0.00%	50.00%	0.00%	0.00%	2
Hice un favor a un vecino	0.00%	0.00%	50.00%	0.00%	50.00% 1	2

Q5 Como residente de Dayton, ¿cómo se siente acerca de lo siguiente?









	SATISFECHO	NECESITA MEJORAR	NO ESTOY SEGURO	TOTAL	WEIGHTED AVERAGE
Flujo de tráfico en las calles principales	100.00% 2	0.00%	0.00%	2	1.00
Facilidad de aparcamiento público	100.00% 2	0.00%	0.00%	2	1.00
Facilidad de viajar en coche en Dayton	100.00% 2	0.00%	0.00%	2	1.00
Facilidad de viajar en transporte público en Dayton	50.00% 1	0.00%	50.00% 1	2	1.00
Facilidad de viajar en bicicleta en Dayton	100.00%	0.00%	0.00%	2	1.00
Facilidad para caminar en Dayton	50.00% 1	50.00% 1	0.00%	2	1.50
Disponibilidad de senderos y senderos para caminar	50.00% 1	50.00% 1	0.00%	2	1.50
Calidad del aire	100.00%	0.00%	0.00%	2	1.00
Sensación de pueblo pequeño	100.00%	0.00%	0.00%	2	1.00
Limpieza de Dayton	50.00% 1	50.00% 1	0.00%	2	1.50
Aspecto general de Dayton	50.00% 1	50.00% 1	0.00%	2	1.50
Variedad de opciones de vivienda	50.00% 1	50.00% 1	0.00%	2	1.50
Disponibilidad de viviendas asequibles de calidad	50.00% 1	50.00% 1	0.00%	2	1.50
Oportunidades recreativas	50.00% 1	50.00% 1	0.00%	2	1.50
Disponibilidad de alimentos asequibles y de calidad	50.00% 1	50.00% 1	0.00%	2	1.50
Oportunidades para asistir a actividades culturales/artísticas/musicales	50.00% 1	50.00% 1	0.00%	2	1.50
Oportunidades para participar en eventos y actividades religiosas o espirituales	50.00% 1	50.00% 1	0.00%	2	1.50
Costo de vida en Dayton	50.00% 1	50.00% 1	0.00%	2	1.50
Oportunidades de empleo locales	0.00%	100.00%	0.00%	2	2.00

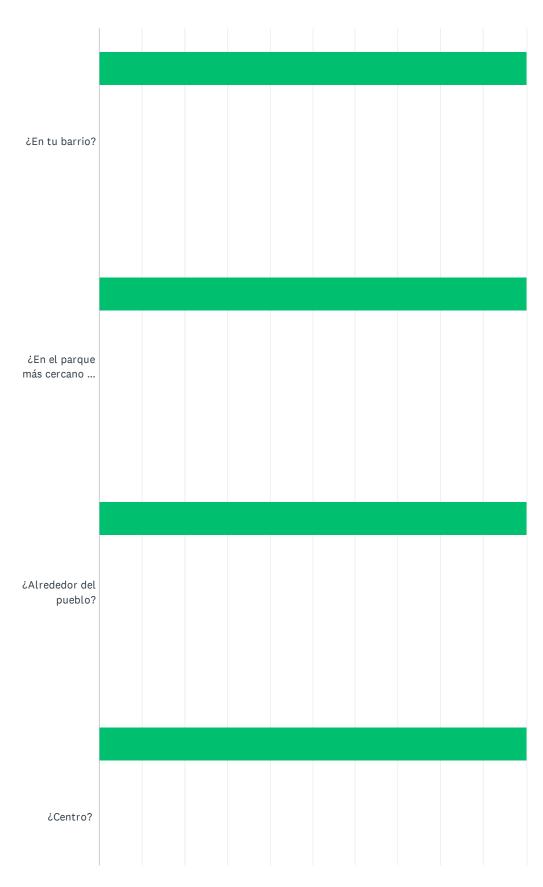
Q6 Por favor, clasifique qué tan prioritario debería ser para la Ciudad abordar cada uno de los siguientes en los próximos 5 años.



	1	2	3	4	5	TOTAL	SCORE
Mejoras al Sistema de Agua	50.00%	0.00%	0.00%	50.00%	0.00%		
	1	0	0	1	0	2	3.50
Mejoras a las calles y aceras de la ciudad	0.00%	50.00%	0.00%	50.00%	0.00%		
	0	1	0	1	0	2	3.00
Mejoras a la Seguridad Pública (Servicios de Policía)	0.00%	0.00%	100.00%	0.00%	0.00%		
	0	0	2	0	0	2	3.00
Mejoras al Sistema de Alcantarillado	0.00%	50.00%	0.00%	0.00%	50.00%		
	0	1	0	0	1	2	2.50
Disponibilidad de Vivienda Asequible	50.00%	0.00%	0.00%	0.00%	50.00%		
	1	0	0	0	1	2	3.00

Q7 ¿Cómo calificaría su sensación general de seguridad en Dayton?



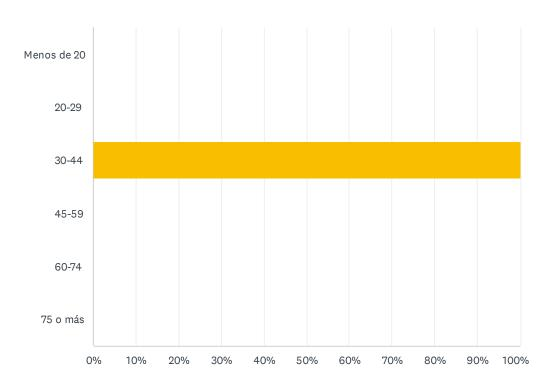




	MUY SEGURO	ALGO SEGURO	NI SEGURO NI INSEGURO	NO MUY SEGURO	NO ES SEGURO EN ABSOLUTO	TOTAL	WEIGHTED AVERAGE
¿En tu barrio?	100.00%	0.00%	0.00%	0.00%	0.00%	2	1.00
¿En el parque más cercano a ti?	100.00%	0.00%	0.00%	0.00%	0.00%	2	1.00
¿Alrededor del pueblo?	100.00%	0.00%	0.00%	0.00%	0.00%	2	1.00
¿Centro?	100.00%	0.00%	0.00%	0.00%	0.00%	2	1.00

Q8 ¿Cual es tu edad?

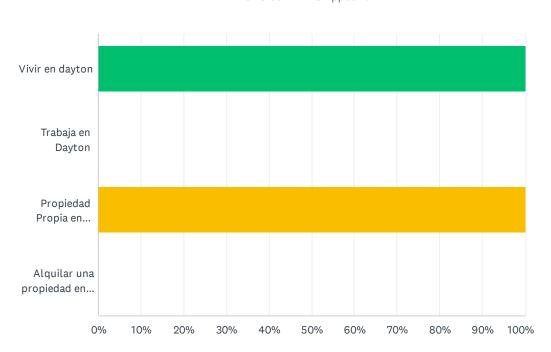
Answered: 2 Skipped: 0



ANSWER CHOICES	RESPONSES	
Menos de 20	0.00%	0
20-29	0.00%	0
30-44	100.00%	2
45-59	0.00%	0
60-74	0.00%	0
75 o más	0.00%	0
TOTAL		2

Q9 Usted: (marque todo lo que corresponda)

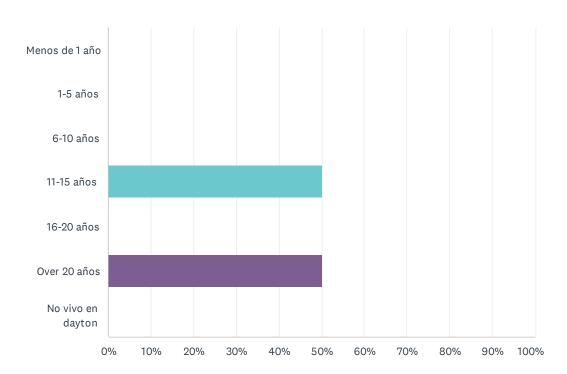
Answered: 2 Skipped: 0



ANSWER CHOICES	RESPONSES	
Vivir en dayton	100.00%	2
Trabaja en Dayton	0.00%	0
Propiedad Propia en Dayton	100.00%	2
Alquilar una propiedad en Dayton	0.00%	0
Total Respondents: 2		

Q10 ¿Cuánto tiempo has vivido en Dayton?

Answered: 2 Skipped: 0

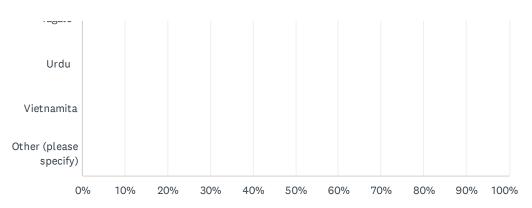


ANSWER CHOICES	RESPONSES	
Menos de 1 año	0.00%	0
1-5 años	0.00%	0
6-10 años	0.00%	0
11-15 años	50.00%	1
16-20 años	0.00%	0
Over 20 años	50.00%	1
No vivo en dayton	0.00%	0
TOTAL		2

Q11 ¿En qué idioma habla con mayor frecuencia?

Answered: 2 Skipped: 0





ANSWER CHOICES	RESPONSES	
Arabic	0.00%	0
Armenian	0.00%	0
Chino	0.00%	0
Inglés	0.00%	0
Francés	0.00%	0
Criollo Haitiano	0.00%	0
German	0.00%	0
Greek	0.00%	0
Gujarati	0.00%	0
Hindi	0.00%	0
Italian	0.00%	0
Japonés	0.00%	0
Coreano	0.00%	0
Persian	0.00%	0
Polaco	0.00%	0
Portugueso	0.00%	0
Ruso	0.00%	0
Español	100.00%	2
Tagalo	0.00%	0
Urdu	0.00%	0
Vietnamita	0.00%	0
Other (please specify)	0.00%	0
TOTAL		2

Q12 Cuál es tu etnia? (Por favor seleccione todas las respuestas válidas.)

Answered: 0 Skipped: 2

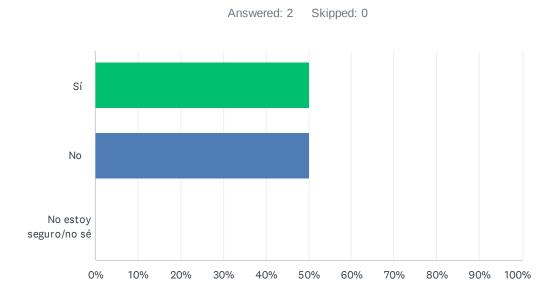
▲ No matching responses.

ANSWER CHOICES	RESPONSES	
Indio americano o nativo de Alaska	0.00%	0
Asiático	0.00%	0
Negro o Afroamericano	0.00%	0
Hispano	0.00%	0
Nativo Hawaiano e Isleño del Pacífico	0.00%	0
Blanco	0.00%	0
Some Other Race (please specify)	0.00%	0
Total Respondents: 0		

Q13 Gracias por completar la encuesta comunitaria anual de la ciudad de Dayton. Utilice el cuadro de comentarios a continuación para proporcionar cualquier comentario adicional que no esté cubierto en las preguntas anteriores.

Answered: 0 Skipped: 2

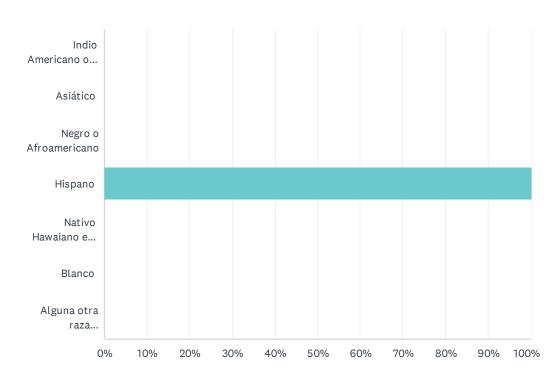
Q14 ¿Cree que la ciudad hace un buen trabajo al comunicarse con los residentes que hablan otros idiomas además del inglés?



ANSWER CHOICES	RESPONSES	
Sí	50.00%	1
No	50.00%	1
No estoy seguro/no sé	0.00%	0
TOTAL		2

Q15 Cuál es tu etnia? (Por favor seleccione todas las respuestas válidas.)





ANSWER CHOICES	RESPONSES	
Indio Americano o Nativo de Alaska	0.00%	0
Asiático	0.00%	0
Negro o Afroamericano	0.00%	0
Hispano	100.00%	2
Nativo Hawaiano e Isleño del Pacífico	0.00%	0
Blanco	0.00%	0
Alguna otra raza (especifique)	0.00%	0
Total Respondents: 2		

Q16 Gracias por completar la encuesta comunitaria anual de la ciudad de Dayton. Utilice el cuadro de comentarios a continuación para proporcionar cualquier comentario adicional que no esté cubierto en las preguntas anteriores.

Answered: 1 Skipped: 1